## 01454 326846 contact-us@mwfarringtons.co.uk





# DOWSELL WAY, YATE, BRISTOL

## £225,000 Leasehold

Built in 2019 as part of "Ladden Garden Village" this sure to be popular, two bedroom, ground floor flat is in immaculate condition and readily available to view.

- Ground Floor Flat
- Two bedrooms
- Ladden Garden Village
  Development
- Immaculately Presented
- Allocated parking
- Desirable Balcony
- Built in 2019
- Gas central heating and Double glazing

Situated in the sought after "Ladden Garden Village" development and within walking distance to local shops, public transport and amenities, we proudly present this attractive two bedroom flat with all the convenience of being on the ground level for easy access and a perfect step onto the property ladder.

On entering the home you find will a generous entrance hall with ample built in storage, a spacious, stylish and tastefully decorated lounge diner, a modern kitchen space with some integral appliances, a sleek and modern three piece bathroom suite, and two bedrooms with the principle bedroom home to a desirable balcony area.

The property also comes with a secure intercom entry system, gas central heating, bike store and allocated parking. An excellent purchase for first time buyers and investors alike! A viewing is strongly advised.

Council Tax Band: Band B Tenure: Leasehold (995 years) Ground Rent: £100 per year Service Charge: £1,200 per year Parking options: Off Street

#### **Entrance hall**

A spacious entry hall fitted with a secure intercom system for the main front door, and sizeable fitted storage cupboards.

#### Kitchen

A modern kitchen with plenty of worktop space, base and eye level units and some integral appliances.

#### Lounge/diner

A generous lounge/diner with views overlooking the front of the property, with tasteful decor and a modern finish.

#### Bathroom

A contemporary, white, three piece suite with under sink storage, and over bath shower with fitted glass shower screen.

#### Bedroom 2

A single room with a dual aspect and views to the rear of the property.

#### Bedroom 1

A stylish double room with ample space for storage, and patio doors leading out to the southerly aspect balcony.

#### Outside


A communal parking area with allocated parking situated at the rear of the property.












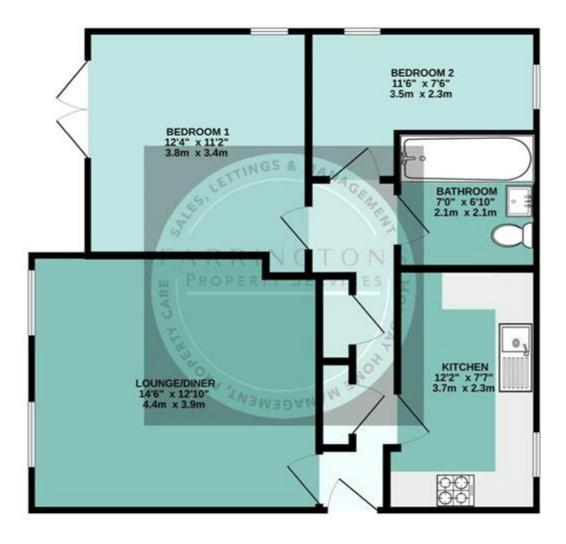







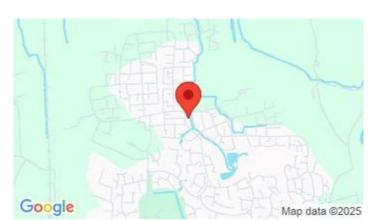
DOWSELL WAY, YATE, BRISTOL £225,000 Leasehold

### GROUND FLOOR 584 sq.ft. (54.2 sq.m.) approx.



TOTAL FLOOR AREA: 584 sq.ft. (54.2 sq.m.) approx. What every atompt has been made to exerv the accuracy of the fooglar contained here, measurement of abors, webcans, scenar and ray of the time are approximate and or insponsibility is taken fit any order onsisten or nin-statement. This plan is the fluxbarve purposes only and through be used as such by any prolipetitive putchase. The services, systems and applications show have not been tested and no guarante as to their operability or efficiency. Can be given. Made with theopies (2002)





Whilst every effort is made to ensure the accuracy of these details, it should be noted that the measurements are approximate only. Floorplans are for representation purposes only and prepared according to the RICS Code of Measuring Practice by our floorplan provider. Therefore, the layout of doors, windows and rooms are approximate and should be regarded as such by any prospective purchaser. Any internal photographs are intended as a guide only and it should not be assumed that any of the furniture/liftilings are included in any sale. Where shown, details of lease, ground rent and service charge are provided by the vendor and their accuracy cannot be guaranteed, as the information may not have been verified and further checks should be made either through your soliciotriconveyance. Where appliances, including central heating, are mentioned, it cannot be guaranteed, as they have not been tested. Please also note that wiring, plumbing and drains have not been checked.